

Schweizerische Eidgenossenschaft Confédération suisse Confederazione Svizzera Confederaziun svizra Federal Department of Economic Affairs, Education and Research EAER

Agroscope


Standardization of *in vitro* digestibility and DIAAS method based on the static INFOGEST protocol

Raquel Sousa, Isidra Recio, Paul Moughan, Suzanne Hodgkinson, Reto Portmann, and Lotti Egger

ICFD 2022, Cork, 3-5th May

www.agroscope.ch I good food, healthy environment

Dietary protein quality evaluation by FAO



Ileal digestibility

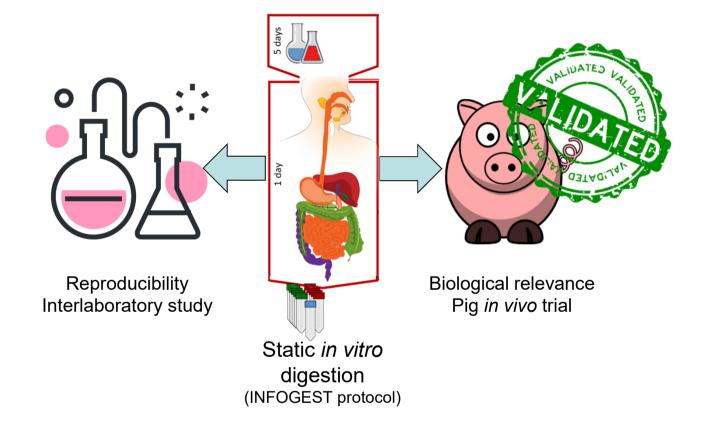
- 1. Further determine true ileal digestibility of protein and amino acids in a wider range of foods and determine the ileal digestible tryptophan content of human milk.
- 2. Develop non-invasive accurate methods to determine or predict true ileal dietary protein and amino acid digestibility in humans based on identified biomarkers.
- 3. Validate the use of animal model data (including providing more robust inter-species prediction equations for true ileal amino acid digestibility) to quantify ileal digestibility in humans, including relating digestibility to functional outcomes.
- 4. Determine more fully the role of the small intestinal and colonic microflora on ileal amino acid digestibility values.
- 5. Develop new bioavailability assays such as the reactive lysine assay, for other amino acids.
- 6. Develop and validate *in vitro* methods for predicting amino acid digestibility and bioavailability in humans.

DIAAS % = 100 x *lowest value* [*"Digestible IAA reference ratio"* for a given amino acid scoring pattern].

Note that the main difference between DIAAS and PDCAAS is that true ileal amino acid digestibility for the dietary indispensable amino acids is used rather than a single faecal crude protein digestibility value.

Standardization of *in vitro* digestibility and DIAAS method based on the static INFOGEST protocol Raquel Sousa, Isidra Recio, Paul Moughan, Suzanne Hodgkinson, Reto Portmann, and Lotti Egger

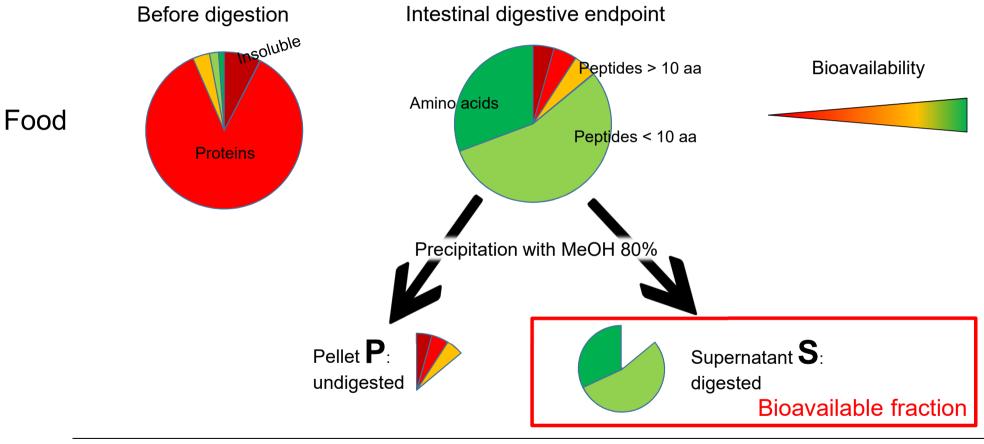
Validation of *in vitro* results with *in vivo* data



 \rightarrow in vitro protein hydrolysis proved to be a good approximation to the in vivo situation

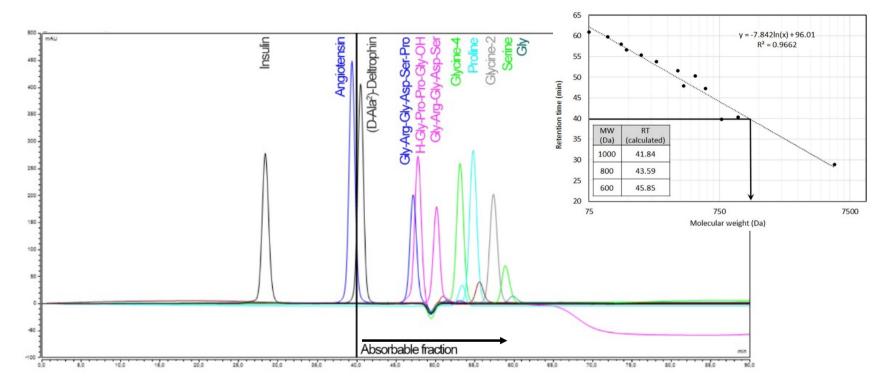
Standardization of *in vitro* digestibility and DIAAS method based on the static INFOGEST protocol Raquel Sousa, Isidra Recio, Paul Moughan, Suzanne Hodgkinson, Reto Portmann, and Lotti Egger

Determination of *in vitro* digestibility



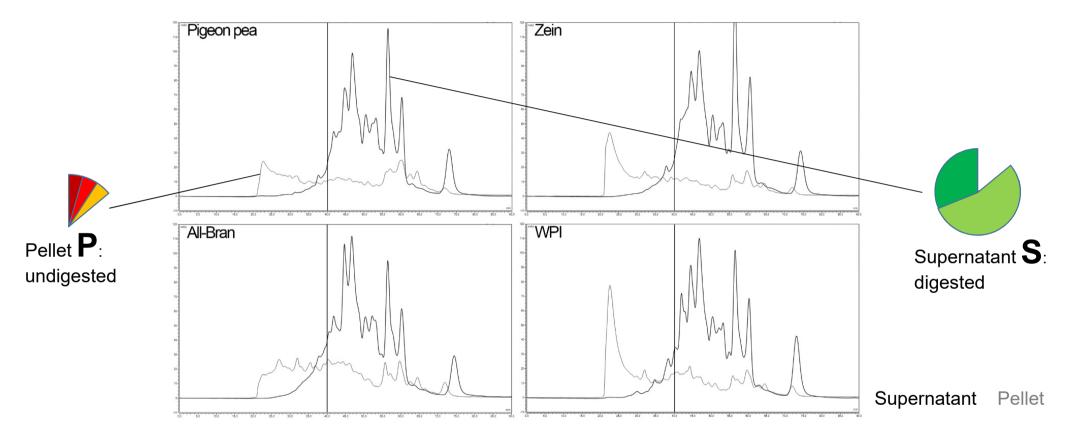
Standardization of *in vitro* digestibility and DIAAS method based on the static INFOGEST protocol Raquel Sousa, Isidra Recio, Paul Moughan, Suzanne Hodgkinson, Reto Portmann, and Lotti Egger

Size exclusion chromatography (SEC)



- → Size distribution in samples- heavier molecules elute first, lighter molecules elute later \rightarrow Cut-off set up at 40min ≈ 1000 Da- peptides between 8 to 10 aa
- Standardization of *in vitro* digestibility and DIAAS method based on the static INFOGEST protocol Raguel Sousa, Isidra Recio, Paul Moughan, Suzanne Hodgkinson, Reto Portmann, and Lotti Egger

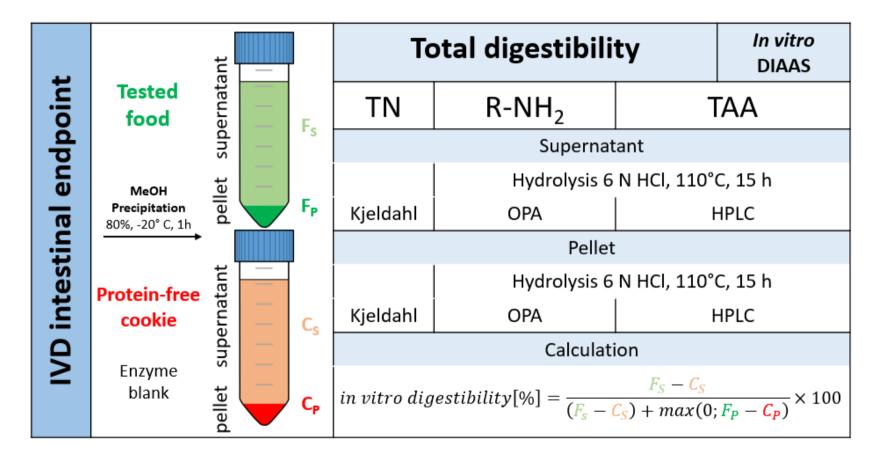
Precipitacion with 80 % MeOH



→ Precipitation separates efficiently bioavailabe from non-bioavailable components

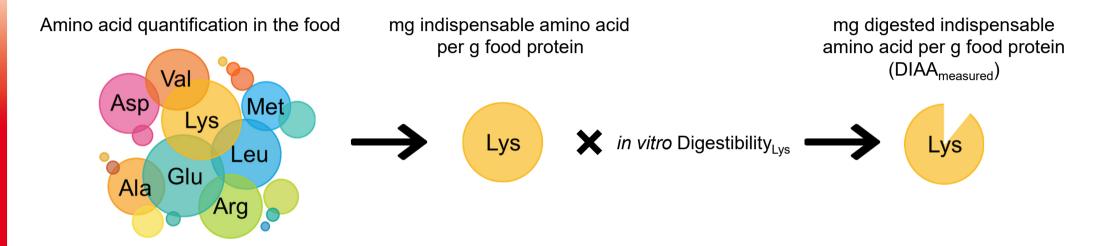
Standardization of *in vitro* digestibility and DIAAS method based on the static INFOGEST protocol Raquel Sousa, Isidra Recio, Paul Moughan, Suzanne Hodgkinson, Reto Portmann, and Lotti Egger

The different analytical endpoints



Standardization of *in vitro* digestibility and DIAAS method based on the static INFOGEST protocol Raquel Sousa, Isidra Recio, Paul Moughan, Suzanne Hodgkinson, Reto Portmann, and Lotti Egger

Digestible indispensable amino acid score (DIAAS)



mg amino acid per g reference protein (DIAA_{reference})

Recommended amino acid scoring patterns for infants, children and older children, adolescents and adults

| Age Group | His | lle | Leu | Lys | SAA | AAA | Thr | Trp | Val |
|---|--|-----|-----|-----|-----|-----|-----|-----|-----|
| | scoring pattern mg/g protein requirement | | | | | | | | |
| Infant (birth to 6 months) ¹ | 21 | 55 | 96 | 69 | 33 | 94 | 44 | 17 | 55 |
| Child (6 months to 3 year) ² | 20 | 32 | 66 | 57 | 27 | 52 | 31 | 8.5 | 43 |
| Older child, adolescent, adult ³ | 16 | 30 | 61 | 48 | 23 | 41 | 25 | 6.6 | 40 |

¹ Infant is based on the gross amino acid content of human milk from Table 4.

² Child group is from the 6 month (0.5 y) values from Table 3.

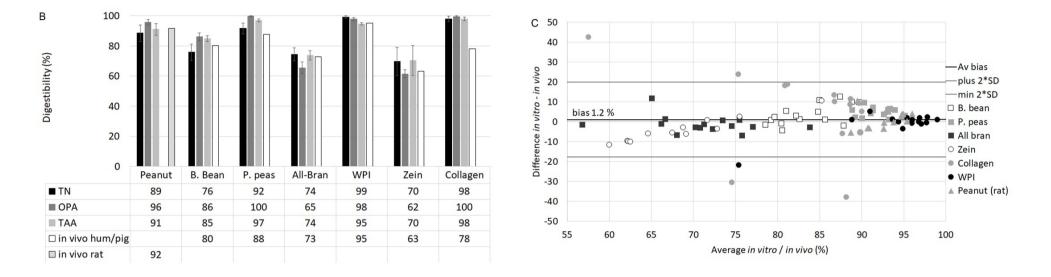
³ Older child, adolescent, adult group is from the 3-10 y values from Table 3.

FAO: Dietary protein quality evaluation in human nutrition (ISBN 978-92-5-107417-6)

DIAA**R**: Digestible indispenable amino acid **ratio** DIAA**S**: Digestible indispenable amino acid **score** = lowest DIAAR

$$\longrightarrow DIAAR = \frac{DIAA_{measured}}{DIAA_{reference}} \times 100$$

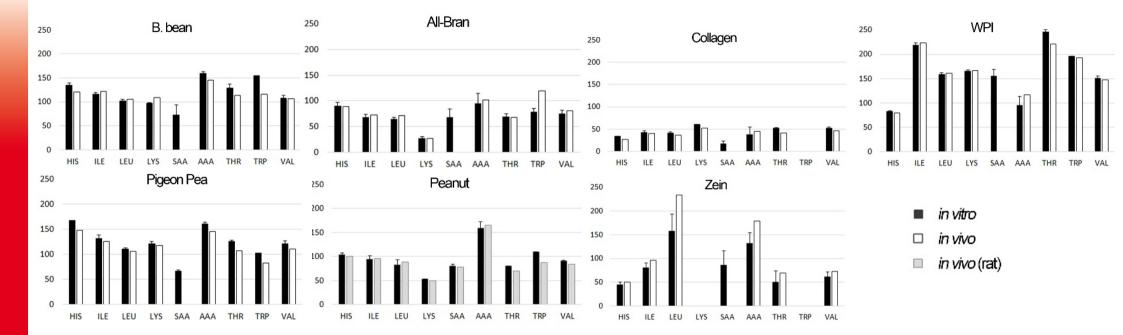
In vitro and in vivo digestibility comparison



- \rightarrow in vitro values seem to be slightly higher than in vivo
- \rightarrow In general, the three methods give similiar results for 7 tested substrates (PROTEOS)
- \rightarrow Average bias 1.2 %

Standardization of *in vitro* digestibility and DIAAS method based on the static INFOGEST protocol Raquel Sousa, Isidra Recio, Paul Moughan, Suzanne Hodgkinson, Reto Portmann, and Lotti Egger

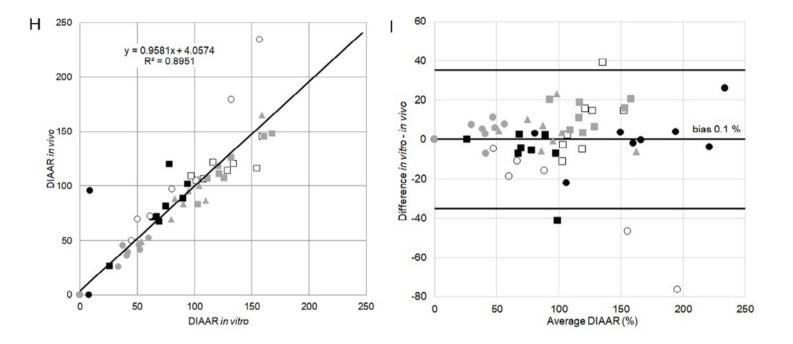
In vitro DIAAR and in vivo DIAAR comparison



 \rightarrow In general, the three methods give similiar results for 7 tested substrates (PROTEOS)

Standardization of *in vitro* digestibility and DIAAS method based on the static INFOGEST protocol Raquel Sousa, Isidra Recio, Paul Moughan, Suzanne Hodgkinson, Reto Portmann, and Lotti Egger

In vitro DIAAR and in vivo DIAAR correlation




 \rightarrow Very good correlation between the two methods (correlation slope= 0.96)

 \rightarrow Average bias between *in vitro* and *in vivo*: 0.1 %

Standardization of *in vitro* digestibility and DIAAS method based on the static INFOGEST protocol Raquel Sousa, Isidra Recio, Paul Moughan, Suzanne Hodgkinson, Reto Portmann, and Lotti Egger

Ringtrial on the use of INFOGEST protocol to determine *in vitro* digestibility in dairy products

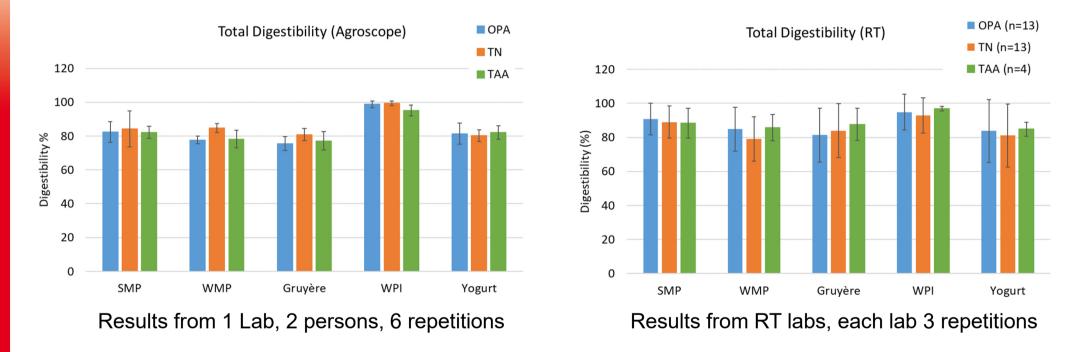




Goals:

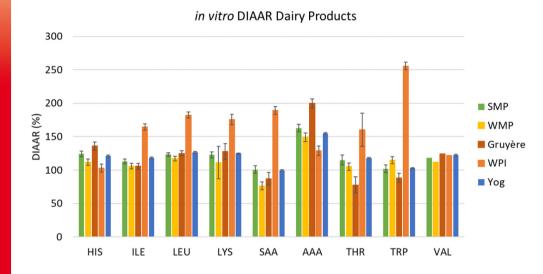
- Test the robustness, repeatability and reproducibility of the protocol
- Improve and clarify the protocol draft
- \rightarrow 32 labs 18 different countries | 4 continents
- \rightarrow Tasks: assay enzyme activities, digest 5 substrates and 1 protein-free cookie in triplicates, calculate digestibility for TN and OPA, SDS-PAGE, and send 1 set of digesta for TAA analysis
- \rightarrow Received so far: 20 different labs (results and samples)

Ringtrial: total digestibility

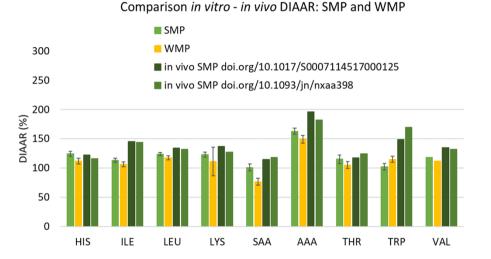


→ In general, the three methods give similiar results for the tested dairy products at the intra-laboratory and at the inter-laboratory level

Calculation of *in vitro* **DIAAR** and comparability to *in vivo* data



Results from 1 lab, 3 replicates



Results from 1 lab, comparison with literature

- \rightarrow Calculation of *in vitro* DIAAR/DIAAS values based on TAA analysis
- \rightarrow Comparasion between *in vivo* data for skim milk powder (SMP)

Conclusions

- \rightarrow *in vitro* method provides a good estimation of the *in vivo* situation for total digestibility, digestibility of individual amino acids and DIAAR.
- → Comparison between *in vivo and in vitro* approaches was so far tested with seven different protein sources. In the future the method has to be validated with more protein sources.
- \rightarrow The first results of the ringtrial show comparable results between labs.
- → Reproducibility of the method can be optimized by clarifying and improving the draft protocol.

Standardization of *in vitro* digestibility and DIAAS method based on the static INFOGEST protocol Raquel Sousa, Isidra Recio, Paul Moughan, Suzanne Hodgkinson, Reto Portmann, and Lotti Egger

Ringtrial: A BIG thank to all the participants

Spain: Isidra Recio, Marta Santos Hernández, Felipe González, Patricia Ruas-Madiedo, Lorena Ruiz, Raquel Olias, Cristina Delgado-Andrade, Ruben Lopez Nicolas Poland: Adam Macierzanka, Patrycja Szumała Australia: Addepalli Rama **UK:** Ana Isabel Mulet-Cabero, Natalia Perez-Moral, Molly Muleya Ireland: André Brodkorb, Conor Fitzpatrick, Francesca Bot, James A. O'Mahony Norway: Anne Rieder, Irene Comi Israel: Carmit Shani Levi Portugal: Catarina Goncales, Isabel Rodriguez Amado, Clarisse Nobre, Ana C. Pinheiro, Elena Arranz, Miguel Ângelo Faria, M. Madalena C. Sobral, Luis Miguel Jiménez-Munoz, Ricardo Assunção France: Olivia Ménard, Myriam Grundy **Chile:** Igor Pacheco Cruz, Ailynne Sepúlveda-González Hungary: László Abrankó, Judit Tormási **Denmark:** Milena Corredig, Luis Jimenez, Vibeke Orlien, Ourani Gouseti, Iben Lykke Petersen Finland: Natalia Rosa-Sibakov **Netherland:** Natalie Hotrum, Kerensa Broersen, Soenita Goerdayal **Italy:** Pasquale Ferranti **Turkey:** Yunus Emre Tuncil, Sebnem Simsek, Sedef Nehir El, Sibel Karakaya Switzerland: Abbühl Lychou, Brügger Cédric, Dominique Heimo, Reto Portmann, Raguel Sousa, Lotti Egger





Thank you for your attention

Raquel Sousa, Reto Portmann, Isidra Recio and Lotti Egger

charlotte.egger@agroscope.admin.ch anaraquel.marquesdesousa@agroscope.admin.ch reto.portmann@agroscope.admin.ch

Agroscope good food, healthy environment www.agroscope.admin.ch























